

Click to view price, real time Inventory, Delivery & Lifecycle Information ;

IR42-21C/TR8

Everlight

Infrared Emitters Infrared LED

Any questions, please feel free to contact us. info@kaimte.com

EVERLIGHT

DATASHEET

1.8mm Round Subminiature Infrared LED IR42-21C/TR8



Features

- Compatible with infrared and vapor phase reflow solder process.
- Low forward voltage
- Good spectral matching
 - to Si photodetector
- Pb free
- The product itself will remain within RoHS compliant version.

Descriptions

- IR42-21C/TR8 is an infrared emitting diode in miniature SMD package which is molded in a water clear plastic with spherical top view lens.
- The device is spectrally matched with silicon photodiode and phototransistor.

Applications

- PCB mounted infrared sensor
- Infrared emitting for miniature light barrier
- Floppy disk drive
- Optoelectronic switch
- Smoke detector

Device Selection Guide

Part Category	Chip Material	Lens Color
IR	GaAlAs	Water clear

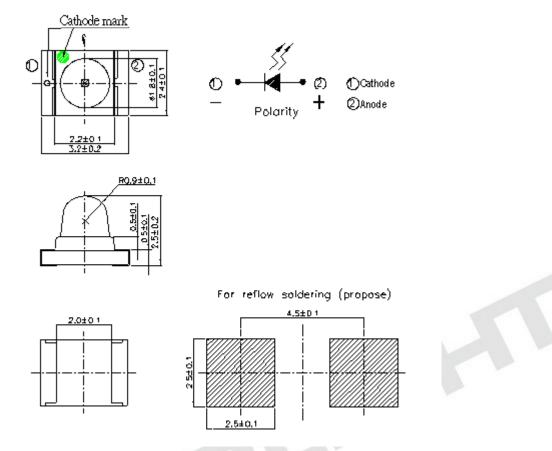
Copyright © 2013, Everlight All Rights Reserved. Release Date : 2013/6/05. Issue No:DIR-0000965 Rev:3

www.everlight.com

Revision : 3 LifecyclePhase: Approved

EVERLIGHT

Package Dimensions



Notes: 1.All dimensions are in millimeters 2.Tolerances unless dimensions ±0.1mm

2 Copyright © 2013, Everlight All Rights Reserved. Release Date : 2013/6/05. Issue No:DIR-0000965 Rev:3

Revision : 3 LifecyclePhase: 正式發

正式發行 Approved

1.8mm Round Subminiature Infrared LED

EVERLIGHT

Absolute Maximum Ratings (Ta=25)

Data Sheet

IR42-21C/TR8

Parameter	Symbol	Rating	Unit
Continuous Forward Current	$I_{\rm F}$	65	mA
Reverse Voltage	V _R	5	V
Operating Temperature	T _{opr}	-25 ~ +85	
Storage Temperature	T _{stg}	-40 ~ +85	
Soldering Temperature *1	T_{sol}	260	
Power Dissipation at(or below) 25 Free Air Temperature	P _d	130	mW

Notes: *1 Soldering time 5 seconds.

Electro-Optical Characteristics (Ta=25)

Parameter	Symbol	Condition	Min.	Тур.	Max.	Unit
Radiant Intensity	Ie	I _F =20mA	1.0	3.0		mW /sr
Peak Wavelength	р	I _F =20mA		940		nm
Spectral Bandwidth		I _F =20mA		45		nm
Forward Voltage	V _F	I _F =20mA		1.2	1.5	v
Reverse Current	I _R	V _R =5V		-	10	μA
View Angle	2 1/2	I _F =20mA		30		deg

3 Copyright © 2013, Everlight All Rights Reserved. Release Date : 2013/6/05. Issue No:DIR-0000965 Rev:3

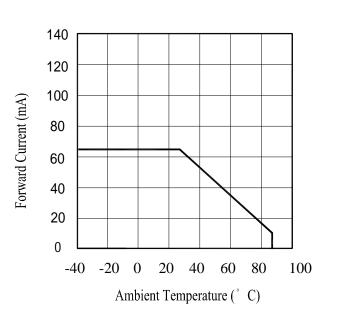
Revision : 3 正式發行 Approved LifecyclePhase:

EVERLIGHT

Typical Electro-Optical Characteristics Curves

Fig.1 Forward Current vs. Ambient Temperature

Fig.2 Spectral Distribution



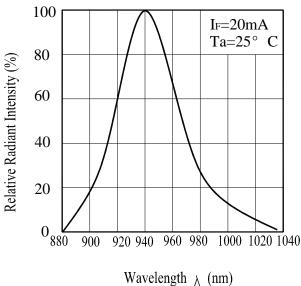
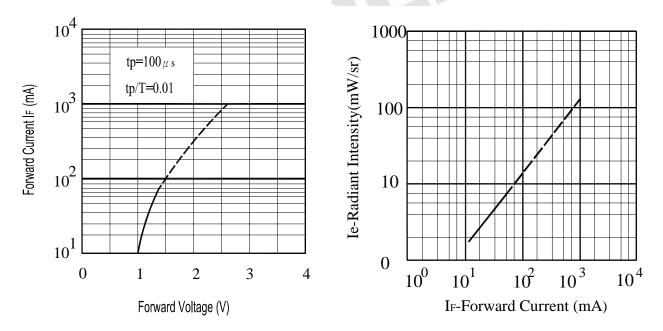


Fig.3 Forward Current vs. Forward Voltage Fig.4 Relative Intensity vs. Forward Current



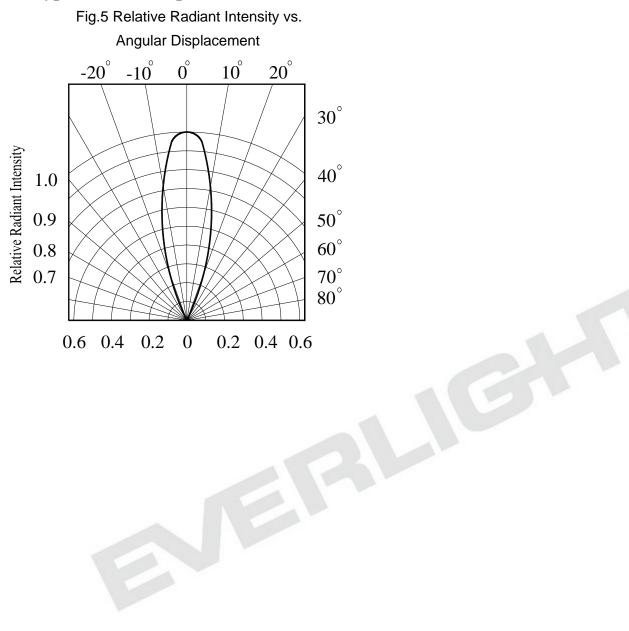
4 Copyright © 2013, Everlight All Rights Reserved. Release Date : 2013/6/05. Issue No:DIR-0000965 Rev:3

www.everlight.com

Revision : 3 LifecyclePhase: Approved

EVERLIGHT

Typical Electro-Optical Characteristics Curves



5 Copyright © 2013, Everlight All Rights Reserved. Release Date : 2013/6/05. Issue No:DIR-0000965 Rev:3

www.everlight.com

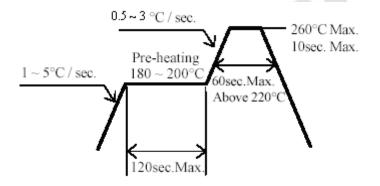
Revision : 3 LifecyclePhase: 正式發行 Approved

Precautions For Use

1. Over-current-proof

Customer must apply resistors for protection, otherwise slight voltage shift will cause big current change (Burn out will happen).

- 2. Storage
 - 2.1 Do not open moisture proof bag before the products are ready to use.
- 2.2 Before opening the package, the LEDs should be kept at 30 or less and 90% RH or less.
- 2.3 The LEDs should be used within a year.
- 2.4 After opening the package, the LEDs should be kept at 30 or less and 60%RH or less.
- 2.5 The LEDs should be used within 168 hours (7 days) after opening the package.
- 2.6 If the moisture absorbent material (silica gel) has faded away or the LEDs have exceeded the storage time, baking treatment should be performed using the following conditions.Baking treatment : 60±5 for 24 hours.
- 3. Soldering Condition
- 3.1 Pb-free solder temperature profile



- 3.2 Reflow soldering should not be done more than two times.
- 3.3 When soldering, do not put stress on the LEDs during heating.
- 3.4 After soldering, do not warp the circuit board.

Revision : 3 LifecyclePhase: Approv Release Date:2013-07-05 14:01:12.0 Expired Period: Forever

EVERLIGHT

EVERLIGHT

4.Soldering Iron

Each terminal is to go to the tip of soldering iron temperature less than 350 for 3 seconds within once in less than the soldering iron capacity 25W. Leave two seconds and more intervals, and do soldering of each terminal. Be careful because the damage of the product is often started at the time of the hand solder.

5.Repairing

Repair should not be done after the LEDs have been soldered. When repairing is unavoidable, a double-head soldering iron should be used (as below figure). It should be confirmed beforehand whether the characteristics of the LEDs will or will not be damaged by repairing.

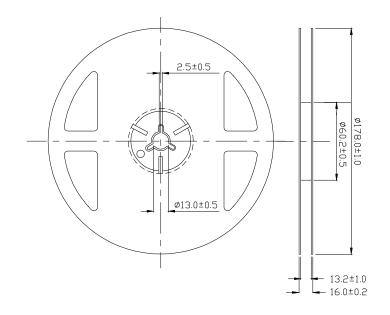
X

www.everlight.com

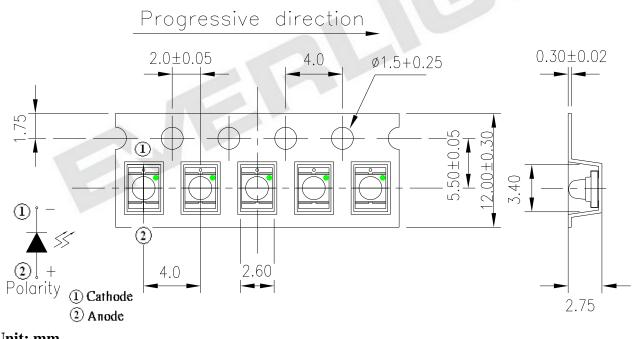
Revision : 3 LifecyclePhase: Approved

EVERLIGHT

Package Dimensions



Note: The tolerances unless mentioned are ±0.1, unit=mm. Carrier Taping Dimensions: Loaded Quantity 1000PCS/Reel




www.everlight.com

Revision : 3 LifecyclePhase: Approved

EVERLIGHT

Label Form Specification



CPN: Customer's Production Number P/N : Production Number QTY: Packing Quantity CAT: Ranks HUE: Peak Wavelength REF: Reference LOT No: Lot Number

Notes

- 1. Above specification may be changed without notice. EVERLIGHT will reserve authority on material change for above specification.
- 2. When using this product, please observe the absolute maximum ratings and the instructions for using outlined in these specification sheets. EVERLIGHT assumes no responsibility for any damage resulting from use of the product which does not comply with the absolute maximum ratings and the instructions included in these specification sheets.
- 3. These specification sheets include materials protected under copyright of EVERLIGHT corporation. Please don't reproduce or cause anyone to reproduce them without EVERLIGHT's consent.

EVERLIGHT ELECTRONICS CO., LTD. Office: No. 6-8, Zhonghua Rd., Shulin Dist., Tel: 886-2-2685-6688 Fax: 886-2685-2699 , 6897

New Taipei City 23860, Taiwan

http://www.everlight.com

Revision : 3 LifecyclePhase: Appro

正式發行 Approved

Mouser Electronics

Authorized Distributor

Click to View Pricing, Inventory, Delivery & Lifecycle Information:

Everlight: IR42-21C/TR8