Kaimeite Electronic (HK) Co., Limited
First choice One-Stop Mixed Distributor for World-Class manufacturer Email: info@kaimte.com Website: www.kaimte.com

Click to view price, real time Inventory, Delivery & Lifecycle Information;

EP4CE115F29C8N

Altera / Intel

FPGA - Field Programmable Gate Array FPGA - Cyclone IV E 7155 LABs 528 IOs

Any questions, please feel free to contact us. info@kaimte.com



1. Cyclone IV FPGA Device Family Overview

CYIV-51001-2.0

Altera's new Cyclone[®] IV FPGA device family extends the Cyclone FPGA series leadership in providing the market's lowest-cost, lowest-power FPGAs, now with a transceiver variant. Cyclone IV devices are targeted to high-volume, cost-sensitive applications, enabling system designers to meet increasing bandwidth requirements while lowering costs.

Built on an optimized low-power process, the Cyclone IV device family offers the following two variants:

- Cyclone IV E—lowest power, high functionality with the lowest cost
- Cyclone IV GX—lowest power and lowest cost FPGAs with 3.125 Gbps transceivers
 - Cyclone IV E devices are offered in core voltage of 1.0 V and 1.2 V.
 - For more information, refer to the *Power Requirements for Cyclone IV Devices* chapter.

Providing power and cost savings without sacrificing performance, along with a low-cost integrated transceiver option, Cyclone IV devices are ideal for low-cost, small-form-factor applications in the wireless, wireline, broadcast, industrial, consumer, and communications industries.

Cyclone IV Device Family Features

The Cyclone IV device family offers the following features:

- Low-cost, low-power FPGA fabric:
 - 6K to 150K logic elements
 - Up to 6.3 Mb of embedded memory
 - Up to 360 18 × 18 multipliers for DSP processing intensive applications
 - Protocol bridging applications for under 1.5 W total power

© 2016 Altera Corporation. All rights reserved. ALTERA, ARRIA, CYCLONE, HARDCOPY, MAX, MEGACORE, NIOS, QUARTUS and STRATIX words and logos are trademarks of Altera Corporation and registered in the U.S. Patent and Trademark Office and in other countries. All other words and logos identified as trademarks or service marks are the property of their respective holders as described at www.altera.com/common/legal.html. Altera warrants performance of its semiconductor products to current specifications in accordance with Altera's standard warranty, but reserves the right to make changes to any products and services at any time without notice. Altera assumes no responsibility or liability arising out of the application or use of any information, product, or service described herein except as expressly agreed to in writing by Altera. Altera customers are advised to obtain the latest version of device specifications before relying on any published information and before placing orders for products or services.





- Cyclone IV GX devices offer up to eight high-speed transceivers that provide:
 - Data rates up to 3.125 Gbps
 - 8B/10B encoder/decoder
 - 8-bit or 10-bit physical media attachment (PMA) to physical coding sublayer (PCS) interface
 - Byte serializer / deserializer (SERDES)
 - Word aligner
 - Rate matching FIFO
 - TX bit slipper for Common Public Radio Interface (CPRI)
 - Electrical idle
 - Dynamic channel reconfiguration allowing you to change data rates and protocols on-the-fly
 - Static equalization and pre-emphasis for superior signal integrity
 - 150 mW per channel power consumption
 - Flexible clocking structure to support multiple protocols in a single transceiver block
- Cyclone IV GX devices offer dedicated hard IP for PCI Express (PIPE) (PCIe) Gen 1:
 - ×1, ×2, and ×4 lane configurations
 - End-point and root-port configurations
 - Up to 256-byte payload
 - One virtual channel
 - 2 KB retry buffer
 - 4 KB receiver (Rx) buffer
- Cyclone IV GX devices offer a wide range of protocol support:
 - PCIe (PIPE) Gen 1 ×1, ×2, and ×4 (2.5 Gbps)
 - Gigabit Ethernet (1.25 Gbps)
 - CPRI (up to 3.072 Gbps)
 - XAUI (3.125 Gbps)
 - Triple rate serial digital interface (SDI) (up to 2.97 Gbps)
 - Serial RapidIO (3.125 Gbps)
 - Basic mode (up to 3.125 Gbps)
 - V-by-One (up to 3.0 Gbps)
 - DisplayPort (2.7 Gbps)
 - Serial Advanced Technology Attachment (SATA) (up to 3.0 Gbps)
 - OBSAI (up to 3.072 Gbps)

- Up to 532 user I/Os
 - LVDS interfaces up to 840 Mbps transmitter (Tx), 875 Mbps Rx
 - Support for DDR2 SDRAM interfaces up to 200 MHz
 - Support for QDRII SRAM and DDR SDRAM up to 167 MHz
 - Up to eight phase-locked loops (PLLs) per device
 - Offered in commercial and industrial temperature grades

Device Resources

Table 1–1 lists Cyclone IV E device resources.

Table 1-1. Resources for the Cyclone IV E Device Family

Resources	EP4CE6	EP4CE10	EP4CE15	EP4CE22	EP4CE30	EP4CE40	EP4CE55	EP4CE75	EP4CE115
Logic elements (LEs)	6,272	10,320	15,408	22,320	28,848	39,600	55,856	75,408	114,480
Embedded memory (Kbits)	270	414	504	594	594	1,134	2,340	2,745	3,888
Embedded 18 x 18 multipliers	15	23	56	66	66	116	154	200	266
General-purpose PLLs	2	2	4	4	4	4	4	4	4
Global Clock Networks	10	10	20	20	20	20	20	20	20
User I/O Banks	8	8	8	8	8	8	8	8	8
Maximum user I/O (1)	179	179	343	153	532	532	374	426	528

Note to Table 1-1:

⁽¹⁾ The user I/Os count from pin-out files includes all general purpose I/O, dedicated clock pins, and dual purpose configuration pins. Transceiver pins and dedicated configuration pins are not included in the pin count.

Table 1–2 lists Cyclone IV GX device resources.

Table 1-2. Resources for the Cyclone IV GX Device Family

	(15	(22	(30	CGX30	(50	(75	110	150
Resources	EP4CGX15	EP4CGX22	EP4CGX30	EP4CG)	EP4CGX50	EP4CGX75	EP4CGX11	EP4CGX150
Logic elements (LEs)	14,400	21,280	29,440	29,440	49,888	73,920	109,424	149,760
Embedded memory (Kbits)	540	756	1,080	1,080	2,502	4,158	5,490	6,480
Embedded 18 × 18 multipliers	0	40	80	80	140	198	280	360
General purpose PLLs	1	2	2	4 (4)	4 (4)	4 (4)	4 (4)	4 (4)
Multipurpose PLLs	2 (5)	2 (5)	2 (5)	2 (5)	4 (5)	4 (5)	4 (5)	4 (5)
Global clock networks	20	20	20	30	30	30	30	30
High-speed transceivers (6)	2	4	4	4	8	8	8	8
Transceiver maximum data rate (Gbps)	2.5	2.5	2.5	3.125	3.125	3.125	3.125	3.125
PCIe (PIPE) hard IP blocks	1	1	1	1	1	1	1	1
User I/O banks	9 (7)	9 (7)	9 (7)	11 (8)	11 (8)	11 ⁽⁸⁾	11 ⁽⁸⁾	11 ⁽⁸⁾
Maximum user I/O (9)	72	150	150	290	310	310	475	475

Notes to Table 1-2:

- (1) Applicable for the F169 and F324 packages.
- (2) Applicable for the F484 package.
- (3) Only two multipurpose PLLs for F484 package.
- (4) Two of the general purpose PLLs are able to support transceiver clocking. For more information, refer to the Clock Networks and PLLs in Cyclone IV Devices chapter.
- (5) You can use the multipurpose PLLs for general purpose clocking when they are not used to clock the transceivers. For more information, refer to the Clock Networks and PLLs in Cyclone IV Devices chapter.
- (6) If PCle ×1, you can use the remaining transceivers in a quad for other protocols at the same or different data rates.
- (7) Including one configuration I/O bank and two dedicated clock input I/O banks for HSSI reference clock input.
- (8) Including one configuration I/O bank and four dedicated clock input I/O banks for HSSI reference clock input.
- (9) The user I/Os count from pin-out files includes all general purpose I/O, dedicated clock pins, and dual purpose configuration pins. Transceiver pins and dedicated configuration pins are not included in the pin count.

Package Matrix

Table 1–3 lists Cyclone IV E device package offerings.

Table 1–3. Package Offerings for the Cyclone IV E Device Family (1), (2)

Package	E1-	44	M1	64	M2	256	U2	56	F2	56	F3	24	U4	84	
Size (mm)	22 ×	22	8 :	« 8	9 :	x 9	14 :	< 14	17 :	× 17	19 2	x 19	19 :	· 19	
Pitch (mm)	0.	.5	0.	.5	0	.5	0.	.8	1.	.0	1.	.0	0	.8	
Device	User I/O	(S) SQAT	User I/0	LVDS (3)	User I/O	(S) SOAT	User I/O	(S) KINDS	User I/O	(S) KINDS	User I/0	(S) KINDS	User I/0	(S) KINDS	
EP4CE6	▲ 91	21	_	_	_	_	▲ 179	66	1 79	66	_	_	_	_	
EP4CE10	91	21	_	_	_	_	179	66	179	66	_	_	_	_	
EP4CE15	81	18	89	21	165	53	165	53	165	53		_	_	— ,	A 3
EP4CE22	▼ 79	17	_	_	_	_	▼ 153	52	▼ 153	52		_	_	_	
EP4CE30	_	_	_	_	_	_	_		_	_	1 93	68	_	_	3
EP4CE40	_		_	_	_	_	_	_	_	_	1 93	68	▲ 328	124	3
EP4CE55	_	_	_	_	_	_	_	_	_	_	_	_	324	132	3
EP4CE75	_	_	_	_	_	_	_		_	_	_	_	2 92	110	2
EP4CE115	_	_	_	_		_	_	_	_	_	_	_	_	_ ,	2

Notes to Table 1-3:

- (1) The E144 package has an exposed pad at the bottom of the package. This exposed pad is a ground pad that must be connected to the ground plane of your PCB connectivity and not for thermal purposes.
- (2) Use the Pin Migration View window in Pin Planner of the Quartus II software to verify the pin migration compatibility when you perform device migration. For m *Management* chapter in volume 2 of the *Quartus II Handbook*.
- (3) This includes both dedicated and emulated LVDS pairs. For more information, refer to the I/O Features in Cyclone IV Devices chapter.

Table 1–4 lists Cyclone IV GX device package offerings, including I/O and transceiver counts.

Table 1–4. Package Offerings for the Cyclone IV GX Device Family (1)

Package	F169			F324			F484		F672			
Size (mm)	14 × 14		19 × 19			23 × 23		27 × 27				
Pitch (mm)		1.0		1.0		1.0			1.0			
Device	User I/0	LVDS (2)	XCVRs	User I/0	LVDS (2)	XCVRs	User I/O	LVDS (2)	XCVRs	User I/O	LVDS (2)	
EP4CGX15	↑ 72	25	2	_	<u> </u>	_	<u> </u>	_	_	_	_	-
EP4CGX22	72	25	2	1 50	64	4	_	<u> </u>	_	_	_	-
EP4CGX30	▼ 72	25	2	▼ 150	64	4	▲ 290	130	4	_	<u> </u>	-
EP4CGX50	_	_	_	_	_	_	290	130	4	4 310	140	
EP4CGX75	_	_	_	_			290	130	4	310	140	
EP4CGX110	_	_	_	_	_	_	270	120	4	393	181	
EP4CGX150	_	_	_	_	_	_	▼ 270	120	4	▼393	181	

Note to Table 1-4:

- (1) Use the Pin Migration View window in Pin Planner of the Quartus II software to verify the pin migration compatibility when you perfinformation, refer to the *I/O Management* chapter in volume 2 of the *Quartus II Handbook*.
- (2) This includes both dedicated and emulated LVDS pairs. For more information, refer to the I/O Features in Cyclone IV Devices chapte

Cyclone IV Device Family Speed Grades

Table 1–5 lists the Cyclone IV GX devices speed grades.

Table 1-5. Speed Grades for the Cyclone IV GX Device Family

Device	F169	F324	F484	F672	F896
EP4CGX15	C6, C7, C8, I7	_	_	_	_
EP4CGX22	C6, C7, C8, I7	C6, C7, C8, I7	_	-	_
EP4CGX30	C6, C7, C8, I7	C6, C7, C8, I7	C6, C7, C8, I7	_	_
EP4CGX50	_	_	C6, C7, C8, I7	C6, C7, C8, I7	_
EP4CGX75			C6, C7, C8, I7	C6, C7, C8, I7	_
EP4CGX110	_	_	C7, C8, I7	C7, C8, I7	C7, C8, I7
EP4CGX150	_	_	C7, C8, I7	C7, C8, I7	C7, C8, I7

Table 1-6 lists the Cyclone IV E devices speed grades.

Table 1–6. Speed Grades for the Cyclone IV E Device Family (1), (2)

Device	E144	M164	M256	U256	F256	F324	U484	F484	F780
EP4CE6	C8L, C9L, I8L C6, C7, C8, I7, A7	_	_	I7N	C8L, C9L, I8L C6, C7, C8, I7, A7	_	_	_	_
EP4CE10	C8L, C9L, I8L C6, C7, C8, I7, A7	_	_	I7N	C8L, C9L, I8L C6, C7, C8, I7, A7		_	_	_
EP4CE15	C8L, C9L, I8L C6, C7, C8, I7	17N	C7N, I7N	I7N	C8L, C9L, I8L C6, C7, C8, I7, A7	_	_	C8L, C9L, I8L C6, C7, C8, I7, A7	
EP4CE22	C8L, C9L, I8L C6, C7, C8, I7, A7	_	_	I7N	C8L, C9L, I8L C6, C7, C8, I7, A7	_	_	_	_
EP4CE30	_	_	_	_	_	A7N	_	C8L, C9L, I8L C6, C7, C8, I7, A7	C8L, C9L, I8L C6, C7, C8, I7
EP4CE40	_	_	_	_	_	A7N	I7N	C8L, C9L, I8L C6, C7, C8, I7, A7	C8L, C9L, I8L C6, C7, C8, I7
EP4CE55	_	_	_	_	_	_	17N	C8L, C9L, I8L C6, C7, C8, I7	C8L, C9L, I8L C6, C7, C8, I7
EP4CE75	_	_	_		_	_	17N	C8L, C9L, I8L C6, C7, C8, I7	C8L, C9L, I8L C6, C7, C8, I7
EP4CE115	_	_	_	_	_	_	_	C8L, C9L, I8L C7, C8, I7	C8L, C9L, I8L C7, C8, I7

Notes to Table 1-6:

⁽¹⁾ C8L, C9L, and I8L speed grades are applicable for the 1.0-V core voltage.

⁽²⁾ C6, C7, C8, I7, and A7 speed grades are applicable for the 1.2-V core voltage.

Cyclone IV Device Family Architecture

This section describes Cyclone IV device architecture and contains the following topics:

- "FPGA Core Fabric"
- "I/O Features"
- "Clock Management"
- "External Memory Interfaces"
- "Configuration"
- "High-Speed Transceivers (Cyclone IV GX Devices Only)"
- "Hard IP for PCI Express (Cyclone IV GX Devices Only)"

FPGA Core Fabric

Cyclone IV devices leverage the same core fabric as the very successful Cyclone series devices. The fabric consists of LEs, made of 4-input look up tables (LUTs), memory blocks, and multipliers.

Each Cyclone IV device M9K memory block provides 9 Kbits of embedded SRAM memory. You can configure the M9K blocks as single port, simple dual port, or true dual port RAM, as well as FIFO buffers or ROM. They can also be configured to implement any of the data widths in Table 1–7.

Table 1-7. M9K Block Data Widths for Cyclone IV Device Family

Mode	Data Width Configurations
Single port or simple dual port	×1, ×2, ×4, ×8/9, ×16/18, and ×32/36
True dual port	×1, ×2, ×4, ×8/9, and ×16/18

The multiplier architecture in Cyclone IV devices is the same as in the existing Cyclone series devices. The embedded multiplier blocks can implement an 18×18 or two 9×9 multipliers in a single block. Altera offers a complete suite of DSP IP including finite impulse response (FIR), fast Fourier transform (FFT), and numerically controlled oscillator (NCO) functions for use with the multiplier blocks. The Quartus II design software's DSP Builder tool integrates MathWorks Simulink and MATLAB design environments for a streamlined DSP design flow.



For more information, refer to the *Logic Elements and Logic Array Blocks in Cyclone IV Devices*, *Memory Blocks in Cyclone IV Devices*, and *Embedded Multipliers in Cyclone IV Devices* chapters.

I/O Features

Cyclone IV device I/O supports programmable bus hold, programmable pull-up resistors, programmable delay, programmable drive strength, programmable slew-rate control to optimize signal integrity, and hot socketing. Cyclone IV devices support calibrated on-chip series termination (Rs OCT) or driver impedance matching (Rs) for single-ended I/O standards. In Cyclone IV GX devices, the high-speed transceiver I/Os are located on the left side of the device. The top, bottom, and right sides can implement general-purpose user I/Os.

Table 1–8 lists the I/O standards that Cyclone IV devices support.

Table 1-8. I/O Standards Support for the Cyclone IV Device Family

Туре	I/O Standard
Single-Ended I/O	LVTTL, LVCMOS, SSTL, HSTL, PCI, and PCI-X
Differential I/O	SSTL, HSTL, LVPECL, BLVDS, LVDS, mini-LVDS, RSDS, and PPDS

The LVDS SERDES is implemented in the core of the device using logic elements.



For more information, refer to the *I/O Features in Cyclone IV Devices* chapter.

Clock Management

Cyclone IV devices include up to 30 global clock (GCLK) networks and up to eight PLLs with five outputs per PLL to provide robust clock management and synthesis. You can dynamically reconfigure Cyclone IV device PLLs in user mode to change the clock frequency or phase.

Cyclone IV GX devices support two types of PLLs: multipurpose PLLs and generalpurpose PLLs:

- Use multipurpose PLLs for clocking the transceiver blocks. You can also use them for general-purpose clocking when they are not used for transceiver clocking.
- Use general purpose PLLs for general-purpose applications in the fabric and periphery, such as external memory interfaces. Some of the general purpose PLLs can support transceiver clocking.



For more information, refer to the Clock Networks and PLLs in Cyclone IV Devices chapter.

External Memory Interfaces

Cyclone IV devices support SDR, DDR, DDR2 SDRAM, and QDRII SRAM interfaces on the top, bottom, and right sides of the device. Cyclone IV E devices also support these interfaces on the left side of the device. Interfaces may span two or more sides of the device to allow more flexible board design. The Altera® DDR SDRAM memory interface solution consists of a PHY interface and a memory controller. Altera supplies the PHY IP and you can use it in conjunction with your own custom memory controller or an Altera-provided memory controller. Cyclone IV devices support the use of error correction coding (ECC) bits on DDR and DDR2 SDRAM interfaces.



For more information, refer to the *External Memory Interfaces in Cyclone IV Devices* chapter.

Configuration

Cyclone IV devices use SRAM cells to store configuration data. Configuration data is downloaded to the Cyclone IV device each time the device powers up. Low-cost configuration options include the Altera EPCS family serial flash devices and commodity parallel flash configuration options. These options provide the flexibility for general-purpose applications and the ability to meet specific configuration and wake-up time requirements of the applications.

Table 1–9 lists which configuration schemes are supported by Cyclone IV devices.

Table 1–9. Configuration Schemes for Cyclone IV Device Family

Devices	Supported Configuration Scheme
Cyclone IV GX	AS, PS, JTAG, and FPP ⁽¹⁾
Cyclone IV E	AS, AP, PS, FPP, and JTAG

Note to Table 1-9:

(1) The FPP configuration scheme is only supported by the EP4CGX30F484 and EP4CGX50/75/110/150 devices.

IEEE 1149.6 (AC JTAG) is supported on all transceiver I/O pins. All other pins support IEEE 1149.1 (JTAG) for boundary scan testing.



For Cyclone IV GX devices to meet the PCIe 100 ms wake-up time requirement, you must use passive serial (PS) configuration mode for the EP4CGX15/22/30 devices and use fast passive parallel (FPP) configuration mode for the EP4CGX30F484 and EP4CGX50/75/110/150 devices.

For more information, refer to the Configuration and Remote System Upgrades in Cyclone IV Devices chapter.

The cyclical redundancy check (CRC) error detection feature during user mode is supported in all Cyclone IV GX devices. For Cyclone IV E devices, this feature is only supported for the devices with the core voltage of 1.2 V.

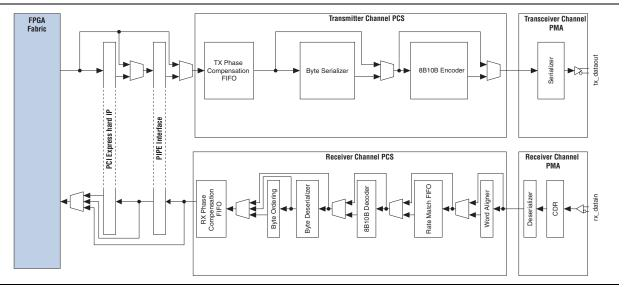
For more information about CRC error detection, refer to the SEU Mitigation in Cyclone IV Devices chapter.

High-Speed Transceivers (Cyclone IV GX Devices Only)

Cyclone IV GX devices contain up to eight full duplex high-speed transceivers that can operate independently. These blocks support multiple industry-standard communication protocols, as well as Basic mode, which you can use to implement your own proprietary protocols. Each transceiver channel has its own pre-emphasis and equalization circuitry, which you can set at compile time to optimize signal integrity and reduce bit error rates. Transceiver blocks also support dynamic reconfiguration, allowing you to change data rates and protocols on-the-fly.

Figure 1–1 shows the structure of the Cyclone IV GX transceiver.

Figure 1-1. Transceiver Channel for the Cyclone IV GX Device



For more information, refer to the *Cyclone IV Transceivers Architecture* chapter.

Hard IP for PCI Express (Cyclone IV GX Devices Only)

Cyclone IV GX devices incorporate a single hard IP block for ×1, ×2, or ×4 PCIe (PIPE) in each device. This hard IP block is a complete PCIe (PIPE) protocol solution that implements the PHY-MAC layer, Data Link Layer, and Transaction Layer functionality. The hard IP for the PCIe (PIPE) block supports root-port and end-point configurations. This pre-verified hard IP block reduces risk, design time, timing closure, and verification. You can configure the block with the Quartus II software's PCI Express Compiler, which guides you through the process step by step.

For more information, refer to the PCI Express Compiler User Guide.

Reference and Ordering Information

Figure 1–2 shows the ordering codes for Cyclone IV GX devices.

Figure 1-2. Packaging Ordering Information for the Cyclone IV GX Device

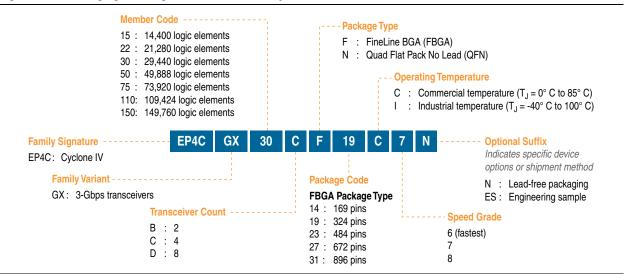
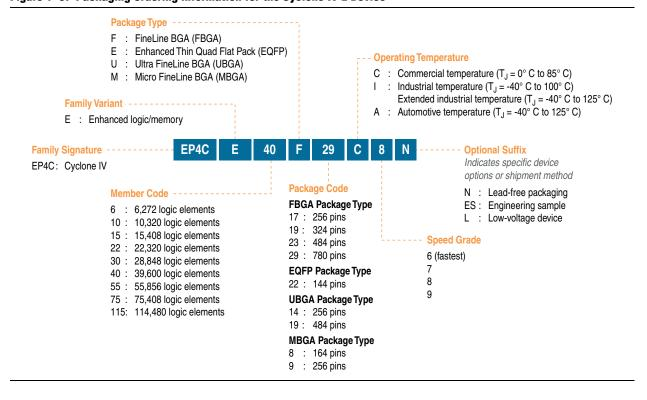


Figure 1–3 shows the ordering codes for Cyclone IV E devices.

Figure 1-3. Packaging Ordering Information for the Cyclone IV E Device



Document Revision History

Table 1–10 lists the revision history for this chapter.

Table 1-10. Document Revision History

Date	Version	Changes
March 2016	2.0	■ Updated Table 1–4 and Table 1–5 to remove support for the N148 package.
March 2016	2.0	■ Updated Figure 1–2 to remove support for the N148 package.
April 2014	1.9	Updated "Packaging Ordering Information for the Cyclone IV E Device".
May 2013	1.8	Updated Table 1–3, Table 1–6 and Figure 1–3 to add new device options and packages.
February 2013	1.7	Updated Table 1–3, Table 1–6 and Figure 1–3 to add new device options and packages.
October 2012	1.6	Updated Table 1–3 and Table 1–4.
November 2011	1.5	■ Updated "Cyclone IV Device Family Features" section.
NOVEITIBEL ZUTT	1.5	■ Updated Figure 1–2 and Figure 1–3.
		Updated for the Quartus II software version 10.1 release.
		 Added Cyclone IV E new device package information.
December 2010	1.4	■ Updated Table 1–1, Table 1–2, Table 1–3, Table 1–5, and Table 1–6.
		■ Updated Figure 1–3.
		■ Minor text edits.
July 2010	1.3	Updated Table 1–2 to include F484 package information.
		■ Updated Table 1–3 and Table 1–6.
March 2010	1.2	■ Updated Figure 1–3.
		■ Minor text edits.
		Added Cyclone IV E devices in Table 1–1, Table 1–3, and Table 1–6 for the Quartus II software version 9.1 SP1 release.
		Added the "Cyclone IV Device Family Speed Grades" and "Configuration" sections.
February 2010	1.1	 Added Figure 1–3 to include Cyclone IV E Device Packaging Ordering Information.
		■ Updated Table 1–2, Table 1–4, and Table 1–5 for Cyclone IV GX devices.
		■ Minor text edits.
November 2009	1.0	Initial release.

Mouser Electronics

Authorized Distributor

Click to View Pricing, Inventory, Delivery & Lifecycle Information:

Intel:

EP4CGX110DF27C8 EP4CGX75CF23C6N EP4CE15F23C8N EP4CE55F29I7 EP4CE6F17C7 EP4CGX150DF31C7N EP4CGX30CF23C7 EP4CE30F23C9LN EP4CGX110CF23C7N EP4CE115F29C9L EP4CE55F29C7N EP4CE22E22I7 EP4CE10E22C9L EP4CE15F17C7 EP4CGX22BF14C8 EP4CGX30CF19C6 EP4CGX110DF27I7N EP4CGX50CF23I7N EP4CE30F23C7 EP4CE40F23I8LN EP4CE10F17I8LN EP4CE75F29C7N EP4CE115F29I7N EP4CE6F17I8L EP4CE30F29C9L EP4CE22E22C6 EP4CGX75DF27C7N EP4CE6E22C8N EP4CE15E22C8 EP4CE22F17C8L EP4CE30F23I8L EP4CE115F23I7 EP4CGX150CF23C8N EP4CE75F29I8LN EP4CGX50CF23C8 EP4CE30F23A7N EP4CGX15BF14C8N EP4CE75F23C8N EP4CE22F17C9L EP4CGX15BF14C7 EP4CGX75CF23C8N EP4CE15F17I8L EP4CGX30CF23C8N EP4CE30F23C8LN EP4CE15E22C8N EP4CE75F29C6 EP4CE10F17C7N EP4CE40F29C8LN EP4CE10F17C6 EP4CE15F23C8 EP4CGX150DF31I7N EP4CE6E22C8 EP4CE15E22C6N EP4CGX150DF27I7 EP4CE15M8I7N EP4CE40F23C6 EP4CE75F23C8 EP4CE115F23C8N EP4CE30F29I8L EP4CE15F17A7N EP4CE6E22C6N EP4CGX50DF27C8N EP4CGX22BF14C6N EP4CE15F17C9LN EP4CE55F23I8LN EP4CE40F23A7N EP4CE6E22I8LN EP4CGX110DF27C7N EP4CE10E22C8 EP4CGX30CF19I7N EP4CE6F17A7N EP4CE22E22C8N EP4CE30F29C8 EP4CE15F23C8LN EP4CGX30BF14I7N EP4CGX75DF27C6 EP4CE30F29C7 EP4CE15E22I7N EP4CE10F17C9LN EP4CE75F23C8LN EP4CE115F23C9LN EP4CGX15BF14C8 EP4CE40F29C9L EP4CGX110DF31C8N EP4CE15F17C9L EP4CE40F29C8L EP4CGX50DF27C7N EP4CE75F23I7 EP4CE40F29I8L EP4CE10E22I7N EP4CE30F23C8L EP4CE22U14I7N EP4CE22E22C9LN EP4CGX22BF14C6