Panasonic

6 mm Square Long Travel SMD Light Touch Switches

Type: **EVQP0/EVQP1/EVQ9P**



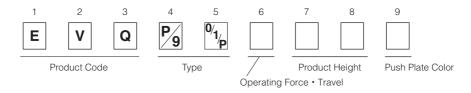
■ Features

- External dimensions : 6.0 mm×6.1 mm, Height 5.0 mm (Including the push plate)
- Steady and low contact resistance (100 m Ω max.)
- Excellent solderability (J-bent-type terminals)

■ Recommended Applications

- Operating switches for car electronic equipment.
- Input on operating switches for telephones, electronic musical instruments, etc.

■ Explanation of Part Numbers



Specifications

Туре		Snap action/Push-on type SPST					
Electrical	Rating	10 μA 2 V DC to 50 mA 12 V DC (Resistive load)					
	Contact Resistance	100 mΩ max.					
	Insulation Resistance	100 MΩ min. (at 100 V DC)					
	Dielectric Withstanding Voltage	250 V AC for 1 minute					
	Bouncing	10 ms max.	(ON, OFF)				
Mechanical	Operating Force	1.6 N±0.5 N, 2.0 N±0.6 N 2.5 N±0.6 N 3.0 N±0.8 N 3.5 N±1.0 N	2.2 N±0.6 N 2.5 N±0.6 N				
	Travel	1.3 mm±0.2 mm	1.0 mm±0.2 mm				
Endurance	Operating Life		,000 cycles min. 0 N types: 100,000 cycles min.				
Operating Temperature		−40 °C to +85 °C					
Storage Temperature		-40 °C to +85 °C (Bulk) -20 °C to +60 °C (Taping)					
Minimum Quantity/Packing Unit		2,000 pcs. Embossed Taping (Reel Pack)					
Quantity/Carton		10,000 pcs.					

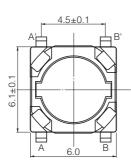
Design and specifications are each subject to change without notice. Ask factory for the current technical specifications before purchase and/or use. Should a safety concern arise regarding this product, please be sure to contact us immediately.

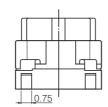
Panasonic

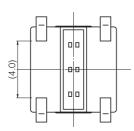
■ Dimensions in mm (not to scale)

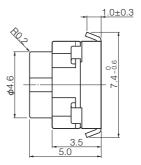
EVQP1 EVQ9P

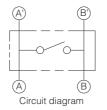
(Embossed Taping)

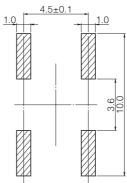












PWB land pattern for reference

© Panasonic Corporation 2017

ANCTB37E 201703-Fd

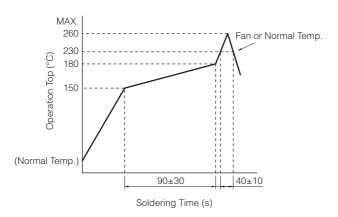
Part Numbers	Operating Force	Travel	Height	Push Plate Color	Operating Life	
EVQP1K05M	2.2 N	1.0 mm	5.0 mm	Natural	100,000 cycles	
EVQP1Y05M	2.5 N	1.0 mm	5.0 mm	Natural	100,000 cycles	
EVQP1905M	1.6 N	1.3 mm	5.0 mm	Natural	100,000 cycles	
EVQP1F05M	2.0 N	1.3 mm	5.0 mm	Natural	100,000 cycles	
EVQP1D05M	2.5 N	1.3 mm	5.0 mm	Natural	100,000 cycles	
EVQP0405M	3.0 N	1.3 mm	5.0 mm	Natural	100,000 cycles	
EVQ9P105M	3.5 N	1.3 mm	5.0 mm	Natural	30,000 cycles	

-2-

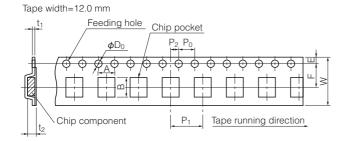
Design and specifications are each subject to change without notice. Ask factory for the current technical specifications before purchase and/or use. Should a safety concern arise regarding this product, please be sure to contact us immediately.

Panasonic

■ Recommended Reflow Soldering Conditions



Embossed Carrier Taping



Taping condition: Lack of products in the middle of taping should be one MAX, but total quantity specified in the specifications should be secured.

Peeling off strength of top tape: It should be within 0.2N to 1.0N at

165 degree in peeling off angle.

Joint of carrier tape : One joint per one reel may exist.

												Unit: mm
Part No.	Height	А	В	W	F	Е	P ₁	P ₂	P ₀	D₀ Dia.	t ₁	t ₂
EVQP0 EVQP1 EVQ9P	5.0	6.4±0.2	7.9±0.2	12.0±0.3	5.5±0.1	1.75±0.10	8.0±0.1	2.0±0.1	4.0±0.1	1.5+0.1	0.4±0.1	5.25±0.20

Design and specifications are each subject to change without notice. Ask factory for the current technical specifications before purchase and/or use. Should a safety concern arise regarding this product, please be sure to contact us immediately.

Mouser Electronics

Authorized Distributor

Click to View Pricing, Inventory, Delivery & Lifecycle Information:

Panasonic: